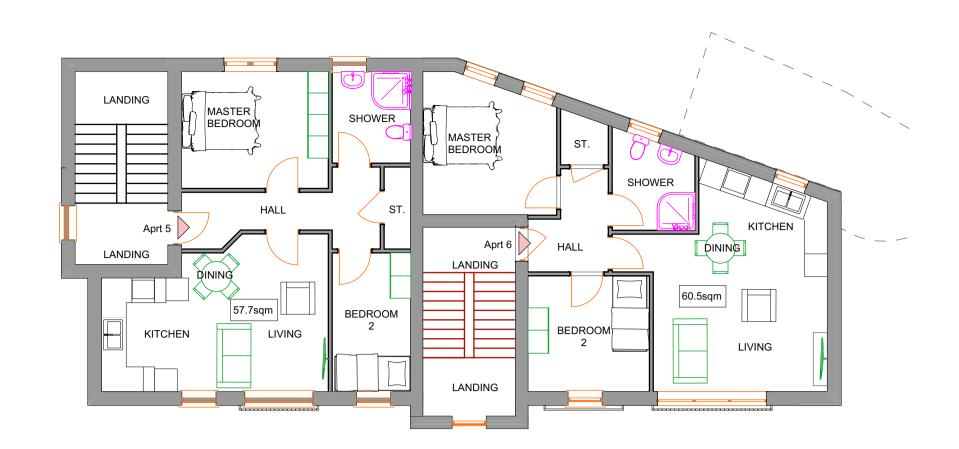


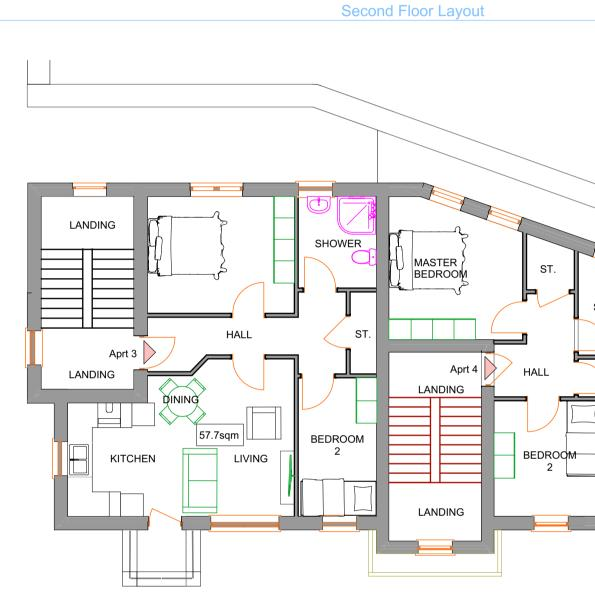
South Facing Gable Elevation

1:100

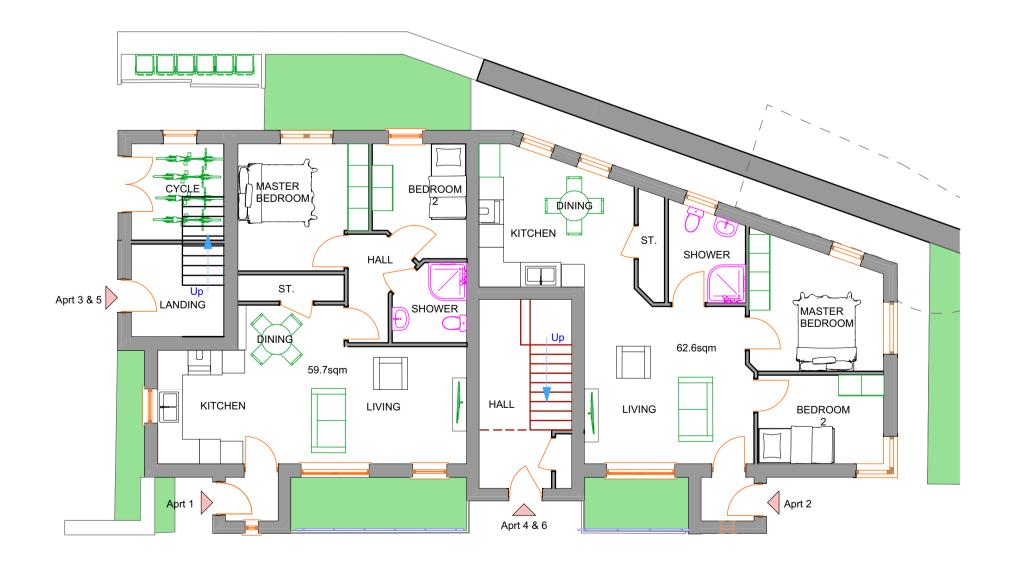
REDLAND MINI STONEWOLD OR SIMILAR SLATE GREY ROOF TILES GLOSS PAINTED TIMBER FASCIAS, SOFFITS &

1:100

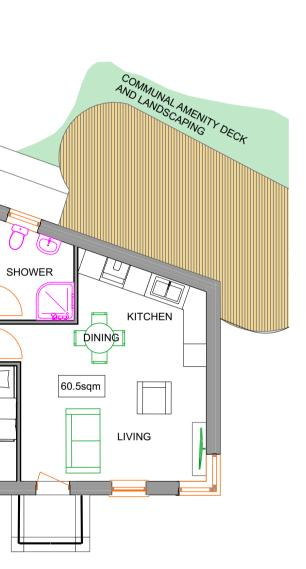




First Floor Layout



Ground Floor Layout



1:100

1:100

REV DATE REVISION DRAWN CHECKED

LAN GIBSON ARCHITECT

80 COMBER ROAD : KILLINCHY : BT23 6PF Phone \ Fax: 028 97543263 email : info@igarchitect.com PROJECT

PROPOSED APARTMENT DEVELOPMENT AT 25 PALMERSTON ROAD BELFAST

PROJECT No. 333- PO 2 DRAWING TITLE

PROPOSED FLOOR PLANS AND ELEVATIONS

CLIENT HOLDARRAGH DEVELOPMENTS DATE SCALE DRN/CKD BY JUNE 20 1-100 @ A1 IJG

1:100